

### **NEW JERSEY – STATE**

Typical Household

Annual Expenses \$94,200

\$1,448

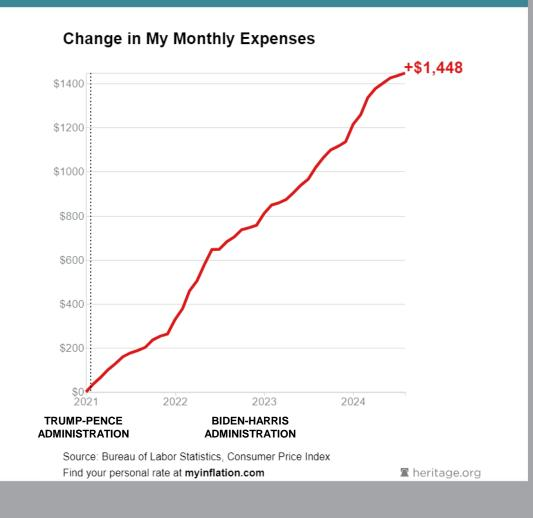
# MONTHLY COST OF LIVING INCREASE\*

\*Since January 2021

#### **Increased Annual Expenses**

- 1 \$17,376 (22.6%) Total Expenses
- 1 \$5,040 (18.5%) for Rent/Mortgage
- 1 \$1,284 (19.3%) for Groceries
- 1 \$684 (40.0%) for Gasoline

When the government spends more, you pay.







Typical Household

Annual Expenses \$91,320

\$1,402

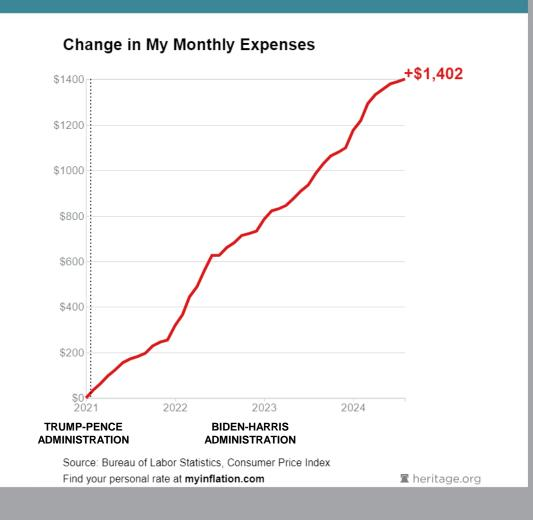
## MONTHLY COST OF LIVING INCREASE\*

\*Since January 2021

#### **Increased Annual Expenses**

- 1 \$16,824 (22.6%) Total Expenses
- 1 \$4,896 (18.5%) for Rent/Mortgage
- 1 \$1,248 (19.3%) for Groceries
- 1 \$648 (40.0%) for Gasoline

When the government spends more, you pay.







Typical Household

Annual Expenses \$91,320

\$1,402

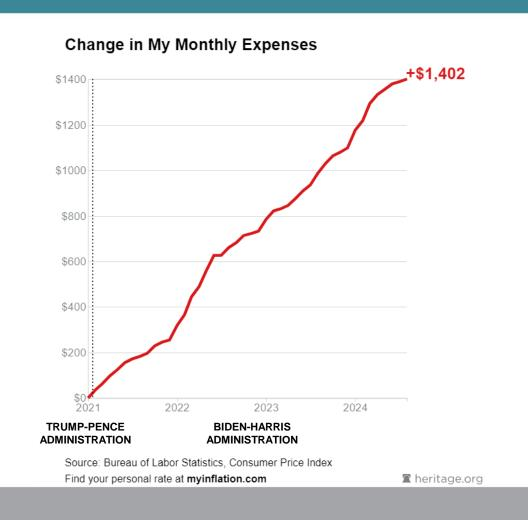
# MONTHLY COST OF LIVING INCREASE\*

\*Since January 2021

#### **Increased Annual Expenses**

- 1 \$16,824 (22.6%) Total Expenses
- 1 \$4,896 (18.5%) for Rent/Mortgage
- 1 \$1,248 (19.3%) for Groceries
- 1 \$648 (40.0%) for Gasoline

When the government spends more, you pay.







Typical Household

Annual Expenses \$96,060

\$1,475

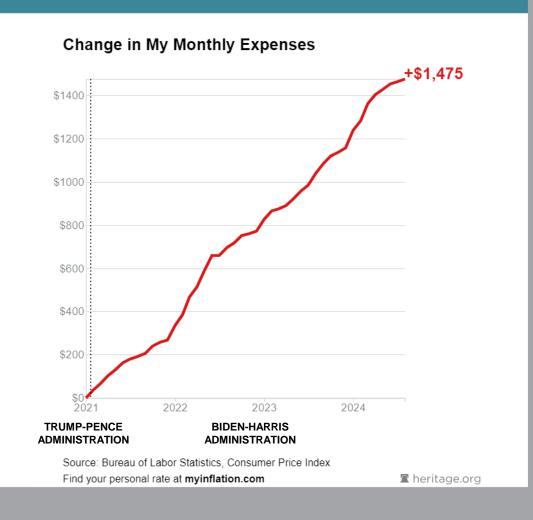
# MONTHLY COST OF LIVING INCREASE\*

\*Since January 2021

#### **Increased Annual Expenses**

- 1 \$17,700 (22.6%) Total Expenses
- 1 \$5,148 (18.5%) for Rent/Mortgage
- 1 \$1,320 (19.3%) for Groceries
- 1 \$684 (40.0%) for Gasoline

When the government spends more, you pay.







Typical Household

Annual Expenses \$94,860

\$1,456

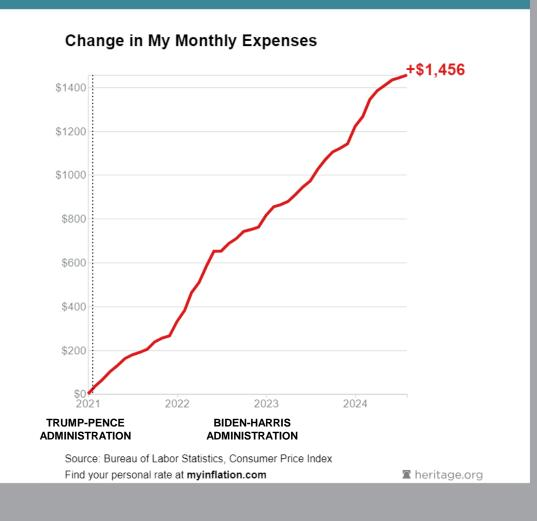
# MONTHLY COST OF LIVING INCREASE\*

\*Since January 2021

#### **Increased Annual Expenses**

- 1 \$17,472 (22.6%) Total Expenses
- 1 \$5,088 (18.5%) for Rent/Mortgage
- 1 \$1,296 (19.3%) for Groceries
- 1 \$684 (40.0%) for Gasoline

When the government spends more, you pay.







Typical Household

Annual Expenses \$96,420

\$1,310

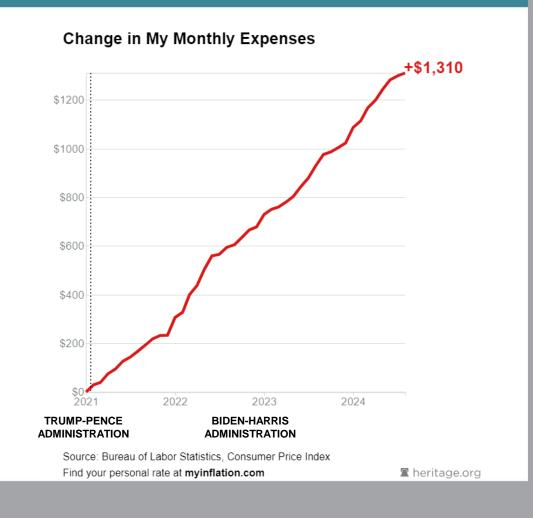
# MONTHLY COST OF LIVING INCREASE\*

\*Since January 2021

#### **Increased Annual Expenses**

- 1 \$15,720 (22.6%) Total Expenses
- 1 \$5,172 (18.5%) for Rent/Mortgage
- 1 \$1,320 (19.3%) for Groceries
- 1 \$708 (40.0%) for Gasoline

When the government spends more, you pay.







Typical Household

Annual Expenses \$95,280

\$1,294

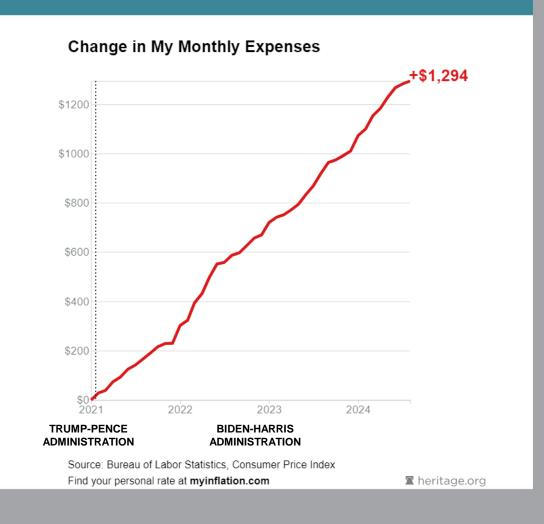
# MONTHLY COST OF LIVING INCREASE\*

\*Since January 2021

#### **Increased Annual Expenses**

- 1 \$15,528 (22.6%) Total Expenses
- 1 \$5,100 (18.5%) for Rent/Mortgage
- 1 \$1,308 (19.3%) for Groceries
- 1 \$684 (40.0%) for Gasoline

When the government spends more, you pay.







Typical Household

Annual Expenses \$96,240

\$1,308

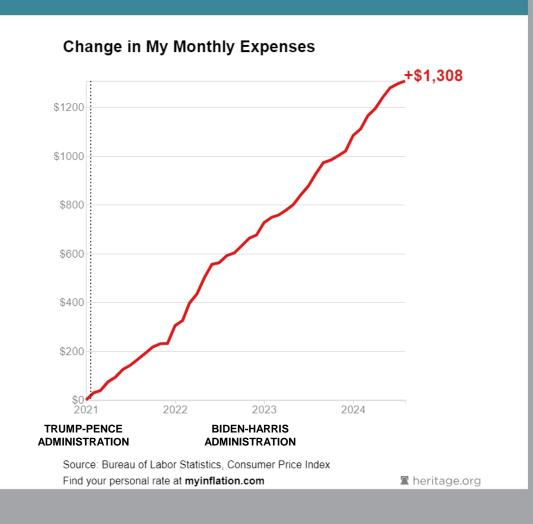
# MONTHLY COST OF LIVING INCREASE\*

\*Since January 2021

#### **Increased Annual Expenses**

- 1 \$15,696 (19.5%) Total Expenses
- 1 \$5,160 (18.5%) for Rent/Mortgage
- 1 \$1,320 (19.3%) for Groceries
- 1 \$684 (40.0%) for Gasoline

When the government spends more, you pay.







Typical Household

Annual Expenses \$93,780

\$1,275

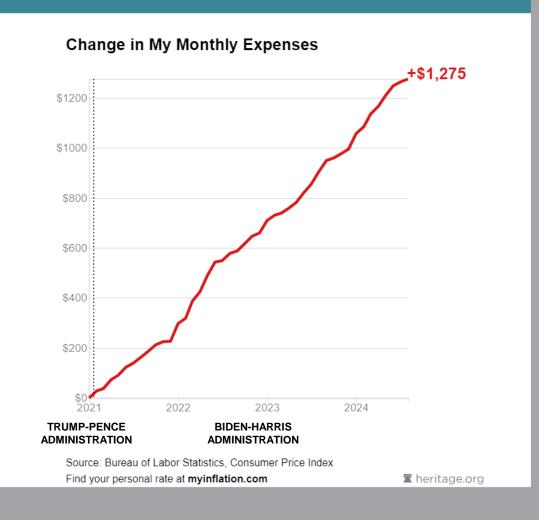
# MONTHLY COST OF LIVING INCREASE\*

\*Since January 2021

#### **Increased Annual Expenses**

- 1 \$16,500 (19.5%) Total Expenses
- 1 \$5,028 (18.5%) for Rent/Mortgage
- 1 \$1,284 (19.3%) for Groceries
- 1 \$672 (40.0%) for Gasoline

When the government spends more, you pay.







Typical Household

Annual Expenses \$92,880

\$1,263

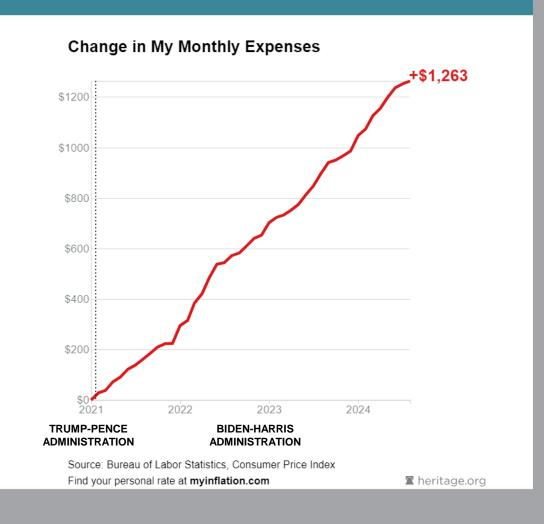
# MONTHLY COST OF LIVING INCREASE\*

\*Since January 2021

#### **Increased Annual Expenses**

- 1 \$15,156 (19.5%) Total Expenses
- 1 \$4,968 (18.5%) for Rent/Mortgage
- 1 \$1,272 (19.3%) for Groceries
- 1 \$672 (40.0%) for Gasoline

When the government spends more, you pay.







Typical Household

Annual Expenses \$90,720

\$1,234

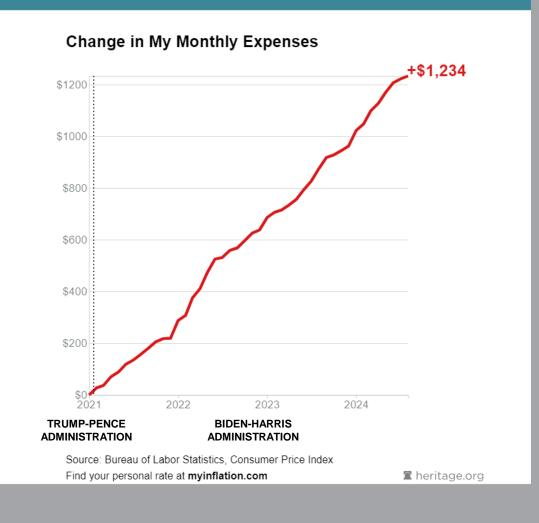
## MONTHLY COST OF LIVING INCREASE\*

\*Since January 2021

#### **Increased Annual Expenses**

- 1 \$14,808 (19.5%) Total Expenses
- 1 \$4,860 (18.5%) for Rent/Mortgage
- 1 \$1,236 (19.3%) for Groceries
- 1 \$648 (40.0%) for Gasoline

When the government spends more, you pay.







Typical Household

Annual Expenses \$95,280

\$1,294

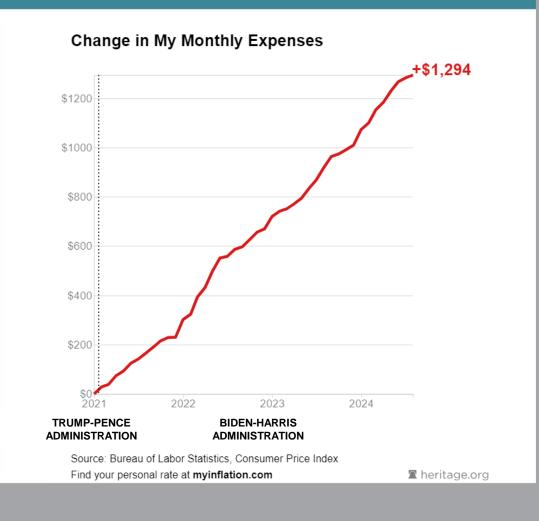
MONTHLY COST OF LIVING INCREASE\*

\*Since January 2021

#### **Increased Annual Expenses**

- 1 \$15,528 (19.5%) Total Expenses
- 1 \$5,100 (18.5%) for Rent/Mortgage
- 1 \$1,308 (19.3%) for Groceries
- 1 \$684 (40.0%) for Gasoline

When the government spends more, you pay.







Typical Household

Annual Expenses \$96,360

\$1,478

## MONTHLY COST OF LIVING INCREASE\*

\*Since January 2021

#### **Increased Annual Expenses**

- 1 \$17,736 (22.6%) Total Expenses
- 1 \$5,172 (18.5%) for Rent/Mortgage
- 1 \$1,320 (19.3%) for Groceries
- 1 \$684 (40.0%) for Gasoline

When the government spends more, you pay.

