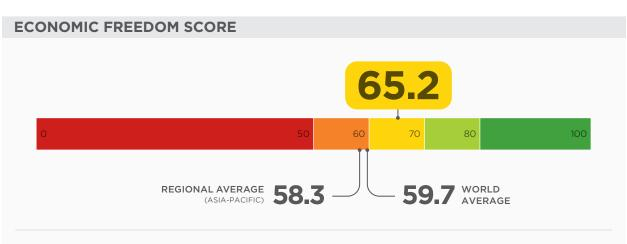


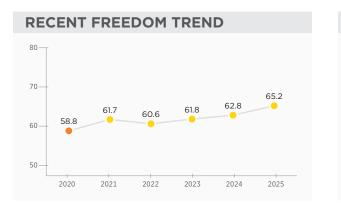
VIETNAM

Vietnam's economic freedom score is 65.2, making its economy the 61st freest in the 2025 *Index of Economic Freedom*. Its rating has increased by 2.4 points from last year, and Vietnam is ranked 11th out of 39 countries in the Asia-Pacific region. The country's economic freedom score is higher than the world and regional averages. Vietnam's economy is considered "moderately free" according to the 2025 *Index*.

Capitalizing on its gradual integration into the global trade and investment system, Vietnam's economy is becoming more market-oriented. However, despite partial privatization of state-owned enterprises, liberalization of the trade regime, and increasing recognition of private property rights, institutional shortcomings still discourage more sustained development. The regulatory framework remains inefficient. There is no minimum capital requirement, but starting a business is costly. The labor market remains rigid and controlled, and informal labor activity is considerable. Monetary stability is relatively well maintained despite inflationary pressure.



HISTORICAL INDEX SCORE CHANGE (SINCE 1995): +23.5



QUICK FACTS

POPULATION: 100.3 million

GDP (PPP): \$1.5 trillion 5.0% growth in 2023 3-year average growth rate: 5.2% \$14,982 per capita

UNEMPLOYMENT: 1.6%

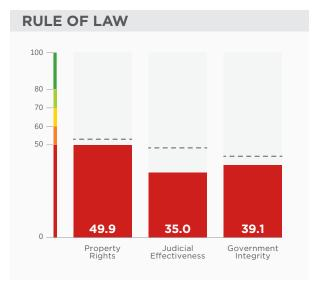
INFLATION (CPI): 3.3%

FDI INFLOW: \$17.9 billion

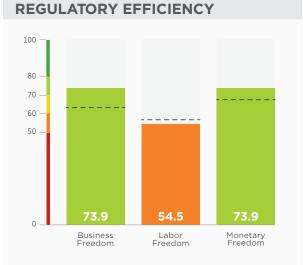
PUBLIC DEBT: 34.4% of GDP

2023 data unless otherwise noted. Data compiled as of November 2024

12 ECONOMIC FREEDOMS | VIETNAM

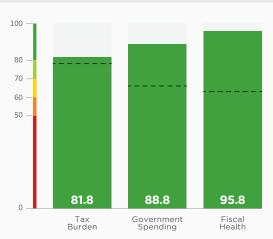


The overall rule of law is weak in Vietnam. The country's property rights score is below the world average; its judicial effectiveness score is below the world average; and its government integrity score is below the world average.

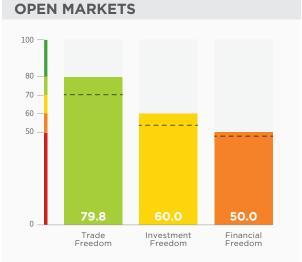


Vietnam's overall regulatory environment is relatively well institutionalized but lacks efficiency. The country's business freedom score is above the world average; its labor freedom score is below the world average; and its monetary freedom score is above the world average.

GOVERNMENT SIZE



The top individual income tax rate is 35 percent, and the top corporate tax rate is 20 percent. The tax burden equals 13.9 percent of GDP. Threeyear government spending and budget balance averages are, respectively, 19.3 percent and –1.1 percent of GDP. Public debt amounts to 34.4 percent of GDP.



The trade-weighted average tariff rate is 5.1 percent, and layers of nontariff barriers prevent more dynamic gains from trade. Despite progress, the overall investment regime lacks efficiency. The financial sector continues to evolve, and state-owned commercial banks have scaled back directed lending.